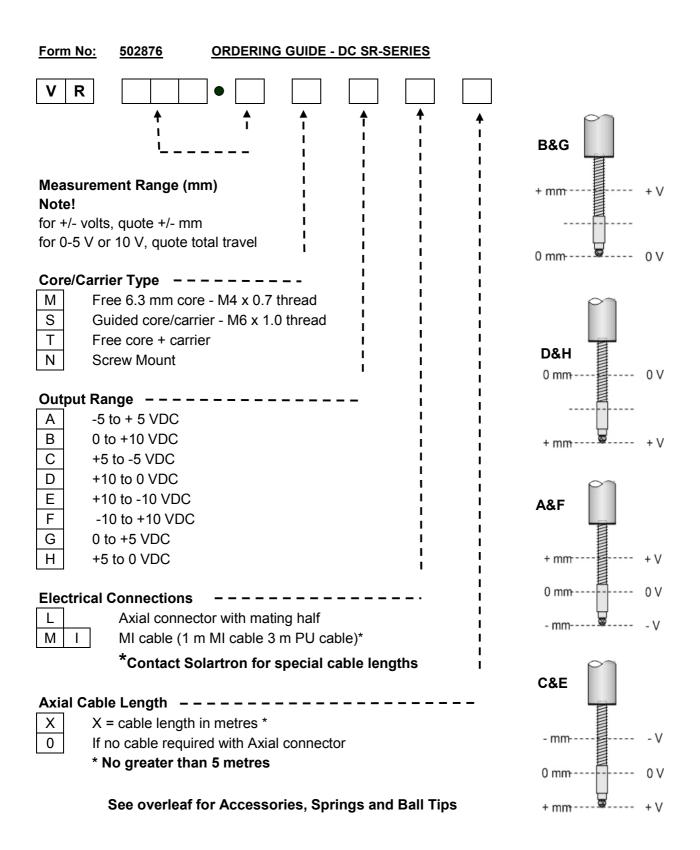
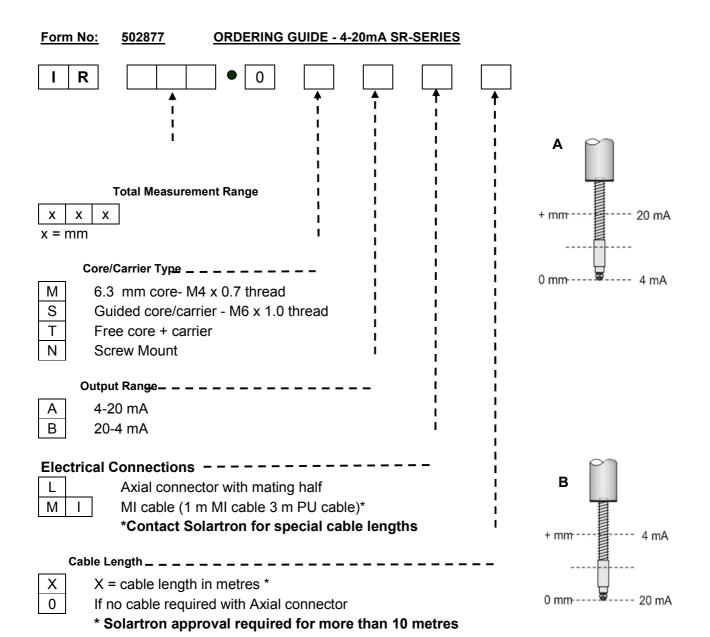
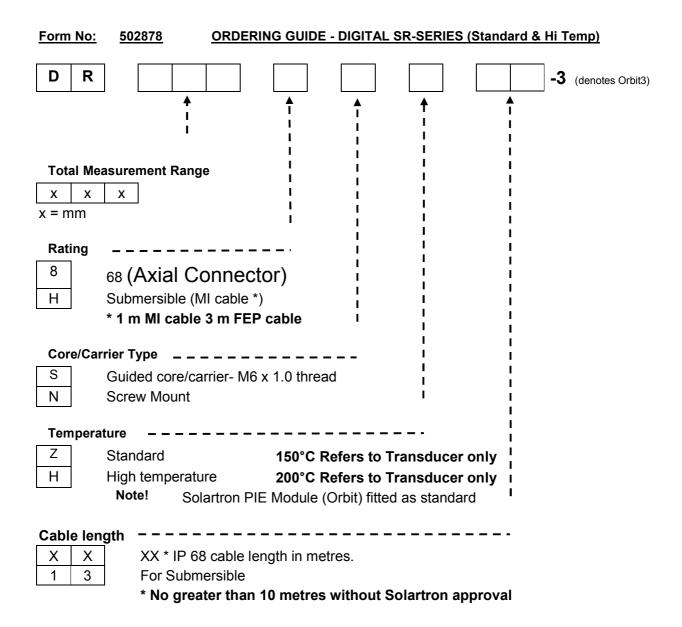
Form No: 502875 ORDERING GUIDE - LVDT SR-SERIES

A R A A A A A A A A A A A A A A A A A A	
Measurement Range (+/- mm)	
M 6.3 mm core - M4 x 0.7 thread S Guided core/carrier - M6 x 1.0 thread T Free core + carrier N Screw Mount	
Electrical Connections Axial connector with mating half M 1 3 MI cable (1 m MI cable 3 m FEP cable)* * Contact Solartron for special cable lengths	
Axial Cable Length in Metres X X X = cable length in metres with Axial connector (Solartron approval required for 5 metres and above) 0 0 If no cable required with Axial connector	

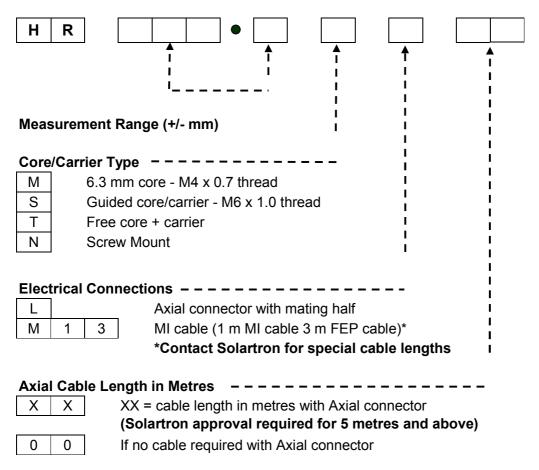
Contact Solartron for cable options with BICM







Form No: 502879 ORDERING GUIDE - LVDT SR-SERIES (Hi Temp - 200 degrees C)



Contact Solartron for cable options with BICM